# **Market Commentary**

**MARCH 28, 2024** 

RJL Investment Strategy (Canada) | RJLInvestment.StrategyCanada@raymondjames.ca
Neil Linsdell, CFA, Head of Investment Strategy | 438.843.0150 | Neil.Linsdell@raymondjames.ca

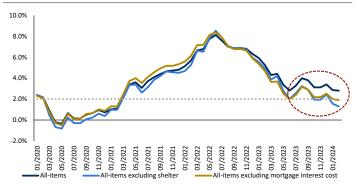
# April 2024 Insights & Strategies: Housing, Inflation, and Interest Rates

While fixed-rate mortgage holders have been relatively unaffected by all the rate increases over the past two years, variable-rate mortgage holders have been grappling with the burden of elevated monthly payments or negative amortization. In its latest meeting in March, the Bank of Canada (BoC) decided to keep its target rate steady at 5 per cent, citing underlying inflation as a reason to hold off on rate cuts. Currently, Canadian financial markets have priced in a 17 per cent chance of a rate cut in April and a 67 per cent chance in June, versus 37 per cent and 82 per cent, respectively, on March 4, just before the latest policy update. The economy has also proven to be more resilient than expected and the unemployment rate remains below its historical average, giving the BoC greater leeway to further delay the start of rate cuts. However, is prolonging the current interest rate level the answer to continued inflation improvement, or is inflation already sufficiently contained, or on the right trajectory, and could further delays possibly trigger a (more severe) recession in the Canadian economy? We believe that the BoC should cut sooner rather than later and exclude shelter inflation from its considerations, for the benefit of the overall economy. To delve deeper into this, we will examine three key aspects: shelter inflation, household financial health, and long-term housing supply.

## **Shelter Inflation**

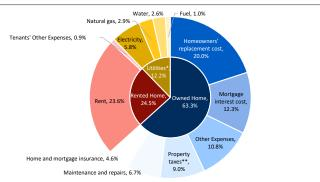
Shelter inflation, driven by mortgage interest increases, has become a driving force behind elevated Consumer Price Index (CPI) growth. Headline CPI remained above target, at 2.8 per cent, in February, although by excluding shelter and mortgage interest costs that metric would be at or below the 2 per cent target (Chart 1). So, is it fair to exclude shelter costs to get a more representative measure of inflation, considering that the elevated interest rates being used to combat inflation might in this case be adding to the problem? Shelter CPI is lagging in nature. If the BoC were to lower its policy rate today, fixed-rate mortgage holders would likely still face higher monthly costs on renewal this year, as rates would likely be higher than those of their last renewal. It also takes time for landlords to adjust costs to renters. Consequently, regardless of whether the BoC decides to hold rates for longer or not, shelter CPI would likely remain elevated for the rest of 2024. Considering that shelter holds a weight of 28 per cent in the headline CPI, to bring headline CPI back to its 2 per cent target, the rest of the CPI components would need to remain much lower, implying more stress on various parts of the economy. Even the BoC's preferred core measure, CPI trim, which helps filter out extreme price movements, still includes a significant portion of shelter CPI components, skewing the measure higher. That said, if the BoC continues to hold rates until observing further progress towards the 2 per cent inflation target, it could potentially push the economy into a (more severe) recession, especially given that rate hikes affect almost all other sectors, and GDP growth has remained stagnant since the second quarter of 2023.





Source: Statistics Canada; Data as of February 29, 2024.

Chart 2 - Shelter CPI Basket Weight Breakdown



Source: Statistics Canada; Data as of December 31, 2022. \*Water, fuel and electricity; \*\*Property taxes and other special charges.

Furthermore, it might seem reasonable to assume that a rate cut would trigger a resurgence in housing prices and therefore of the shelter component of CPI and consequently overall inflation. However, upon closer examination of the breakdown of shelter CPI components and their interrelationships, the outcome becomes less obvious. At a high level, shelter CPI comprises three main components represented in the inner circle of the pie chart (Chart 2): owned accommodation, rented accommodation, and utilities, with the breakdown for each of these components shown in the outer ring. The components driving the rise in shelter CPI—namely owned accommodation and rented accommodation—have seen average year-over-year growth of 6 to 7 per cent over the past 12 months, while spending on utilities has remained relatively stable. Now, what's particularly intriguing is that the impact of rate decisions on certain heavy components varies significantly.

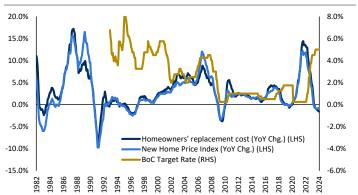
#### **Homeowners' Replacement Cost**

Unlike other components of owned accommodation, homeowners' replacement cost is not an immediate or direct out-of-pocket expense for most people, as it is considered a depreciation component. This cost is derived from various sources, including data from the Survey of Household Spending, where respondents are asked about their expected selling price for their house, as well as external sources such as the Canadian Real Estate Association (CREA) and the Canada Mortgage and Housing Corporation (CMHC).

The methodology used to determine homeowners' replacement cost is a key factor behind the notion that a rate cut can lead to higher shelter CPI. Not surprisingly, it closely correlates with the new home price index, as the latter serves as an easily accessible benchmark for homeowners (Chart 3). Furthermore, since homeowners' replacement cost is not incurred out-of-pocket, there is minimal lag between real-time data and homeowners' expectations.

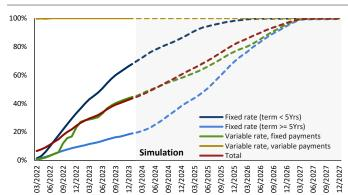
Historically, the BoC target rate and new home prices have tended to move in opposite directions, as a lower target rate typically translates to lower mortgage interest rates, making it more favourable for home buyers (Chart 3). With some modest signs of increased activity over the last three months compared to a subdued fall market in 2023, the BoC remains concerned that a rate cut could further fuel home price surges. However, according to CREA senior economist Shaun Cathcart, the focus may shift away from the exact timing of interest rate cuts, with the emphasis placed more on the number of homes available for sale this year, given that significant demand has piled up on the sidelines<sup>1</sup>. This observation underscores the structural supply issue. Therefore, while holding the rate unchanged may have a lesser impact compared to a rate cut on the potential rebound in home prices, it is unlikely to significantly alter the trend. On a positive note, from an inflation perspective, the sales-to-new listing ratio decreased in February, indicating that sales were down and new listings were up. This suggests that there hasn't been a rapid rebound in home prices yet.

**Chart 3 - Rate And New Home Prices Move in Opposite Directions** 



Source: Statistics Canada, Raymond James Ltd.; Data as of January 31, 2024.

**Chart 4 - Most Mortgages Have Not Yet Seen Increased Payments** 



Source: Regulatory filings of Canadian banks and Bank of Canada calculations; Scenario: Rates evolve according to financial market expectation as of December 1, 2023.

### **Mortgage Interest Cost**

Mortgage interest costs stand out as the primary force driving inflation upwards, with average year-over-year growth of monthly payments of around 28 per cent. This metric measures the impact of price changes on the amount of mortgage interest owed by the target population on their mortgage balance. Notably, changes in mortgage rates tend to have a larger impact than recent changes in house prices, as the total value of houses purchased during a given period is always a small proportion of the total stock of dwellings with mortgages.

<sup>1</sup>CREA (2024), Canadian Home Prices See Sudden End to Declines in Advance of Spring Market, CREA, https://www.crea.ca/media-hub/news/canadian-home-prices-see-sudden-end-to-declines-in-advance-of-spring-market/

It's important to highlight that increases in mortgage interest costs can have long-lasting effects and a broader impact compared to the rise in new home prices. To begin with, roughly 36 per cent of Canadians own homes with mortgages, while 23 per cent own homes outright, and the remaining 41 per cent rent. Following a significant rate hike of 475 basis points since March 2022, approximately 43 per cent of mortgage holders in Canada have personally felt the financial strain as they renewed their terms through December 2023, and it's anticipated that number will increase to 80 per cent of mortgage holders by the end of 2025 (Chart 4). This also affects renters, as landlords with mortgages pass on the costs. This process unfolds gradually and affects a majority of Canadian households, whereas new homebuyers make up only a fraction.

Furthermore, the magnitude of the increased mortgage interest payment is expected to be significant, particularly considering that just three to five years ago, we were still in an era of exceptionally low interest rates. According to BoC staff analytical notes<sup>2</sup>, assuming rates evolve according to financial market expectations as of December 2023, the median monthly mortgage payment for all outstanding mortgages is projected to rise from \$1,200 in February 2022 to \$1,600 by the end of 2027—an increase of 34 per cent (Chart 5). Variable-rate mortgage holders with variable payments may be relatively less affected from this point onward. Conversely, those with variable-rate mortgages and fixed payments, who have yet to see their mortgages adjust, will experience the most significant shock, with median payments increasing from \$1,418 in February 2022 to \$2,190 by December 2027, representing a 54 per cent increase. While fixed-rate mortgage holders are in a relatively better position, they are still expected to experience further increases in the next two years. Additionally, the year-to-date development in the target rate is more hawkish than the financial market expectations at the time when this simulation was conducted, suggesting that these amounts are likely to be understated.

That being said, mortgage holders are finding themselves needing to make significant cuts to their spending, particularly after renewing their mortgage terms. However, as mentioned earlier, only about half of mortgage holders have completed their renewals. The lingering effect of rising mortgage interest costs will continue to put financial pressure on households. Therefore, the sooner the rate is cut, the quicker households can find relief in the future. It's important to recognize that, just as it takes time for households to feel the impact of higher mortgage rates, it also takes time for the benefits of lower mortgage rates to be felt across the board.

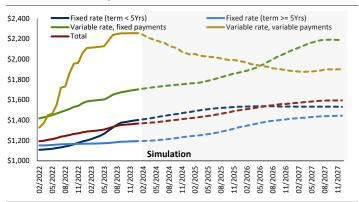
#### Rent

Rent stands out as the largest component within the shelter CPI. Data on rent are collected through a supplementary questionnaire included in the Labour Force Survey, where respondents are asked about their total monthly rent. Despite the straightforward methodology used to derive the rent CPI, it is actually intertwined with the homeowners' replacement cost and mortgage interest cost we discussed earlier, to different extents.

Analysis of monthly CPI data from 1981 to the present shows a notable difference in correlations. Rent has a much stronger relationship with mortgage interest cost (70.6 per cent) compared to its correlation with homeowners' replacement cost (12.6 per cent). This indicates a stronger relationship between rent and mortgage interest cost. In practical terms, if there is a rate cut leading to a decrease in mortgage interest cost, it is likely to offset any increase in homeowners' replacement cost, resulting in a decrease in rent. This decrease in rent is beneficial for overall inflation and for renter households. On the flip side, keeping the rate unchanged would have the opposite effect.

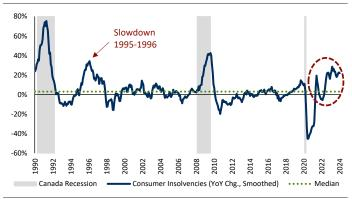
In summary, while the impact of the two different rate decisions on shelter inflation remains uncertain due to the divergent movements of the three key components, it appears that a rate cut may not lead to as significant a resurgence in shelter inflation as one might first think.

Chart 5 - Median Payments Will Continue To Increase



Source: Regulatory filings of Canadian banks and Bank of Canada calculations; Scenario: Rates evolve according to financial market expectation as of December 1, 2023.

**Chart 6 - Consumer Insolvencies On the Rise** 



Source: Statistics Canada, Raymond James Ltd.; Data as of January 31, 2024.

#### **Household Financial Health**

Since the Global Financial Crisis, Canada's household debt to disposable income ratio has steadily increased, hovering around 180 per cent since the second quarter of 2021. This heightened level of debt renders Canadian households more vulnerable to interest rate hikes. As previously mentioned, the impact of sudden increases in mortgage and rent payments upon renewal is significant. With households allocating a larger portion of their income to debt payments, they may need to reduce consumption spending by a greater extent, because mortgage and rent payments are typically prioritized. According to Equifax Canada<sup>3</sup>, there has been a notable increase in the number of consumers with a mortgage missing payments on some type of credit product in the fourth quarter of 2023, up 11.6 per cent compared to the previous year, while those without a mortgage saw a 9.5 per cent increase. The rise in revolving debt on credit cards also suggests that individuals are not paying their balances in full.

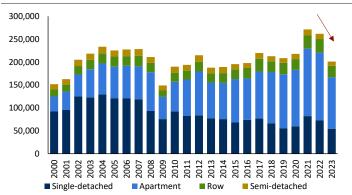
Moreover, it's important to note the significant increase in consumer insolvencies, primarily due to the rise in consumer proposals (Chart 6). While the total number of consumer insolvencies remains close to pre-pandemic levels, the spike in the year-over-year growth rate is typically only observed during recessions or periods of pronounced economic slowdown (such as 1995-1996). This indicator suggests that the Canadian economy may be weakening and may not be as resilient as it appears on the surface. Having rates unchanged for an extended period could prolong the recovery process, whereas an earlier rate cut could allow for more flexibility in establishing cushioning.

## **Long-term Housing Supply**

Perhaps it's time to step back from the current business cycle and adopt a broader perspective on the housing problem. In our "Housing Crisis or Opportunity?" report from last October, we delved into several underlying structural issues. The upward pressure on housing prices predominantly stems from a shortage of supply and the rapid population growth driven by immigration. While the Canadian government is taking steps to stabilize the intake of international students by setting a cap and potentially aims to attract more skilled labour, however, on the other hand, there has not been much progress in addressing the supply shortage. In 2023, housing starts sharply declined, dropping back to 2016 levels (Chart 7). Developers are struggling with high borrowing costs and increasing construction expenses. Consequently, an increasing number of residential construction projects have faced receivership over the past 12 months, which has further deterred developers from initiating new projects. Investment in residential building construction has also remained subdued since mid-2022. Underinvestment today will likely lead to undersupply tomorrow. Therefore, keeping the rate at an elevated level will probably intensify pressure on future housing supply and contribute to higher housing prices.

In summary, the BoC's rate hiking cycle has generally been effective, except in the shelter sector, where components within the shelter CPI react differently to rate decisions and structural issues resurface. While the impact of holding or cutting rates on shelter CPI remains uncertain, it appears that a rate cut may not result in as significant a resurgence in shelter inflation as might be anticipated. Moreover, given the observed increase in financial stress among Canadian households and the potential worsening of structural issues in Canadian housing due to a prolonged period of elevated rates, we believe that a rate cut may be more beneficial for the overall economy in the current environment (Table 1).

**Chart 7 - Housing Starts Declined Due to Elevated Borrowing Costs** 



Source: Statistics Canada; CMHC; Raymond James Ltd.; Data as of December 31, 2023.

Table 1 - Rate Decision Impact - Summary Table

|   | Holds Rate   | Cuts Rate    |
|---|--------------|--------------|
| Shelter CPI                             | uncertain    | uncertain    |
| Homeowners' replacement cost (wgt. 20%) | favourable   | unfavourable |
| Mortgage interest cost (wgt. 12.3%)     | unfavourable | favourable   |
| Rent (wgt. 23.6%)                       | unfavourable | favourable   |
| Household Financial Health              | unfavourable | favourable   |
| Long-term Housing Supply                | unfavourable | favourable   |

Source: Raymond James Ltd.

<sup>2</sup>Maria teNyenhuis and Adam Su (2023), The impact of higher interest rates on mortgage payments, Bank of Canada, https://www.bankofcanada.ca/2023/12/staff-analytical-note-2023-19/

<sup>3</sup>Equifax Canada (2024), Q4 2023 Consumer Credit Trends Webinar, Equifax Canada, https://www.consumer.equifax.ca/business/market-pulse

#### IMPORTANT INVESTOR DISCLOSURES

Complete disclosures for companies covered by Raymond James can be viewed at: Disclosures https://raymondjames.bluematrix.com/sellside/Disclosures.action

This newsletter is prepared by the Private Client Services team (PCS) of Raymond James Ltd. (RJL) for distribution to RJL's retail clients. It is not a product of the Research Department of RJL.

All opinions and recommendations reflect the judgement of the author at this date and are subject to change. The author's recommendations may be based on technical analysis and may or may not take into account information in fundamental research reports published by RJL or its affiliates. Information is from sources believed to be reliable, but accuracy cannot be guaranteed. It is for informational purposes only. It is not meant to provide legal or tax advice; as each situation is different, individuals should seek advice based on their circumstances. Nor is it an offer to sell or the solicitation of an offer to buy any securities. It is intended for distribution only in those jurisdictions where RJL is registered. RJL, its officers, directors, agents, employees and families may, from time to time, hold long or short positions in the securities mentioned herein and may engage in transactions contrary to the conclusions in this newsletter. RJL may perform investment banking or other services for, or solicit investment banking business from, any company mentioned in this newsletter. Securities offered through Raymond James Ltd., Member-Canadian Investor Protection Fund. Financial planning and insurance offered through Raymond James Financial Planning Ltd., not a Member-Canadian Investor Protection Fund.

Commissions, trailing commissions, management fees and expenses all may be associated with mutual funds. Please read the prospectus before investing. Mutual funds are not guaranteed, their values change frequently and past performance may not be repeated. The results presented should not and cannot be viewed as an indicator of future performance. Individual results will vary and transaction costs relating to investing in these stocks will affect overall performance.

Securities mentioned in this publication may entail higher risk. Clients should contact their Financial Advisor to determine if the securities are compatible with their risk tolerance and investment objectives.

Information regarding High, Medium, and Low-risk securities is available from your Financial Advisor.

RJL is a member of the Canadian Investor Protection Fund. © 2024 Raymond James Ltd.